# Laboratory density and concentration meters



**DMA** 4100 M **DMA** 4500 M **DMA** 5000 M





the initial spark of invention led to the launch of the first-ever digital

the world, as trusted and indispenslaboratories and workspaces.

the benchmark. But even a well-engineered to create a density meter which is more intelligent and stronger than ever.

DMA density meters are at work all around 
The heart of the density meter - the oscillating U-tube handmade from glass able tools in over a tens of thousands of is now more brilliant than ever before. Numerous further developments bring you perfection in every detail and result in a Our DMA density meters have always been powerful and intelligent density meter that is ready to take on measuring tasks at product cannot stand still. While up-to-date the highest level of accuracy and reliability DMA density meters have been delivering for years to come. The details make the density results of renowned Anton Paar difference: when it comes to obtaining quality, our development team has been the highest stability of measurement focusing on further innovations. We have under hot and humid conditions, when put even more emphasis on the details compensating for the influence of viscosity on the results, and to ensure that the density meter is unaffected despite being operated by many different users.

in every detail

### **DMA** 4100 M

DMA 4100 M delivers 4-digit density values for quick and easy quality control and is not affected by temperature fluctuations, humidity, air pressure, and changing users with differing filling approaches.

### **DMA** 4500 M **DMA** 4500 M Chemicals

For thousands of users around the world, density measurement means DMA 4500 M. These leading density meters are in use day in, day out, wherever reliable and accurate 5-digit density values are required.


DMA 4500 M Chemicals with its dedicated and compact feature set comes with more than 140 built-in conversion tables covering salts, acids, alkalis, alcohols, sugar, and many more.

### **DMA** 5000 M

With its six-digit accuracy DMA 5000 M is the most precise digital density meter in the world. It is ideal for your high-end R&D applications and sets the tone at authorities as well as standards organizations.

# A revolutionary measuring principle

The sample is introduced into a U-shaped tube made from borosilicate glass that is excited to oscillate at its characteristic frequency which is directly related to the density of the sample. After reaching a stable oscillation, the excitation is switched off and the oscillation fades out freely. This excitation and fade-out sequence is repeated continuously (patented Pulsed Excitation Method). By evaluating this pattern, highly precise density results are obtained, the effects of viscosity are compensated, and air bubbles or particles are detected.



### Your benefits at a glance

The unique design of the measuring cell and the novel way of evaluating the oscillation characteristics with the Pulsed Excitation Method lead to ...

Digital density measurement with DMA requires very little sample volume, does not change the sample's composition, and consumes no chemicals. It determines concentrations from 0 % to 100 % with the utmost precision and allows you to always offer first-rate product quality.



viscosity correction two times better than with any other density meter



highest precision up to the 7th digit



measurement of the sample's viscosity



better detection of gas bubbles or particles in the sample



improved temperature management



measuring results unaffected by external influences

## Excellent features for excellent results

1.278143 g/cm²

25.000

1.281933

The patented Pulsed Excitation Method delivers the most stable density results based on comprehensive knowledge of the oscillation characteristics resulting in ...

### FillingCheck™

- Automatic alert in case of a filling error
- Real-time detection of bubbles and particles in the sample
- Correct sample filling ensured: manually as well as using automatic sampling systems

#### **Viscosity correction**

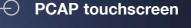
- Automatic viscosity correction across the entire viscosity range of samples
- Eliminates viscosity-related errors twice as effectively as ever before
- No viscosity standards or adjustments required

### **Viscosity measurement**

- Additional quality parameter for newtonian liquids
- Accuracy up to 5 %
- Measuring range from 10 to 3000 mPa.s

### ThermoBalance™

- No temperature-related fluctuation
- No temperature-related aging effects of the measuring cell
- Change between temperatures quickly without drifts and rely on immediate temperature stability



- The only density meter with PCAP touchscreen technology for unmatched sensitivity and robustness at the same time
- Easy operation, even when wearing gloves
- Large 10.4" screen, readable from a distance due to customizable content

### QM compliance

- Full QM, GMP/GLP, and 21 CFR Part 11 compliance
- Audit Trail
- Password protection with three user levels and customizable user group administration
- Electronic signature and forgery-proof data export

### Condition monitoring

- Stable results under varying conditions, such as humidity, temperature, and air pressure
- Housing withstands shocks, dirt, and spillages
- Frequently changing users and filling styles do not influence the measurement results

### ─ U-View™

- High-quality image of the measuring cell on the screen
- Stored images of the entire filled-in sample
- Print results and pictures as PDF files

	<b>DMA</b> 4100 M	DMA 4500 M DMA 4500 M Chemicals	<b>DMA</b> 5000 M
Viscosity correction			
Condition monitoring			
FillingCheck™			
U-View™ ■			
ThermoBalance™			
PCAP touchscreen			
QM compliance			
			ase features are part of each DMA

These features are part of each DMA.

They are commonly used in the intensity visualized.

## DMA in action



## Applications and industries

DMA density meters are used in numerous industries and applications worldwide. Apart from them being most frequently used in the industries focused on below, they are also employed in fertilizer production, semiconductor production, wastewater treatment, and many others that are also part of the chemical industry.



### **Alcoholic beverages**

- Extract (°Plato, °Balling) and alcohol (<0.01 %v/v, <0.02 °Proof) concentration of beer, wine, spirits, liqueurs
- Wort concentration during the brewing process

**Standards:** AOAC, international | OIV, international | Official methods of the National Tax Agency Japan (alcohol content after distillation) | ASBC, TTB (USA) | MEBAK, EBC international



### Non-alcoholic beverages

- Sugar content (<0.01 °Brix, g/L) for quality control of syrup concentrate and finished soft drinks
- Total extract content (°Brix) of tea and coffee

**Standards:** AOAC, international | ICUMSA | NBS 113



#### Food

- Density and specific gravity of animal and vegetable fats and oils
- Extract content of sauces, pastes, seasonings, and dressings
- Density and specific gravity of chocolate, molasses, starch, and broth
- Total solid and solid non-fat content of dairy products
- Density (g/cm³) and specific gravity (25/25 °C) of raw material used in food

Standards: ISO 18301



### Flavors and fragrances

- Product identification of incoming raw materials
- Quality control of final flavors and fragrances for beverage, tobacco, food, cosmetics, or pharmaceuticals

### Cosmetics

- Quality control of finished creams and sprays
- Quality control of raw materials

Standards: 21 CFR Part 11 | cGLP/GMP



#### **Pharmaceuticals**

- Density (g/cm³) and specific gravity (25/25 °C) of infusions
- Density (g/cm³) and specific gravity (25/25 °C) of raw material used in drug production
- Filling volume control of sprays

**Standards:** 21 CFR Part 11 | USP 841 | cGLP/GMP | Pharma Eu. 2.2.5 | USP 1058 | GAMP 5 Class 3



#### **Chemical industries**

- Quality control of raw materials (°Baumé, g/cm³, kg/m³) and final products
- Concentration determination of acids and bases (%w/w, %m/m, mol/L)

Standards: ISO 15212, 2811-3 | JIS K0061



#### Petroleum

- Quality control (°API, kg/m³) of crude oil, fuels, and lubricants
- Blending checks and quality control of raw materials and final biofuels (%v/v, °Proof, g/cm³)
- Concentration (%w/w) determination of by-products (acids)
- Density (kg/m³) measurement of gases

**Standards:** ASTM D1250, D4052, D5002, D5931 | DIN 51757, ISO 12185 | JIS K02249




# The modular concept | Accessories





### **Aerosol Adapter**

Using the optional Aerosol Adapter, you can measure volatile liquids directly from aerosol cans. The sample remains under pressure while being filled into the high-precision instruments without bubbles and under safe conditions.



### **Heating Attachment**

The Heating Attachment heats the filling adapters, allowing for easy injection of pre-heated samples that are commonly solid or highly viscous at room temperature ensuring that your entire sample remains liquid.

# Specifications

	<b>DMA</b> 4100 M	DMA 4500 M DMA 4500 M Chemicals	<b>DMA</b> 5000 M		
-					
Measuring range  Density		0 to 3 g/cm <sup>3</sup>			
Temperature		0 to 100 °C (32 to 212 °F)			
Pressure	ur	to 10 bar (145 psi) absolute press	sure		
A	-1	ристем (то ро) што ро			
Accuracy*		0.00005 g/cm³ (full range)			
Density	0.0001 g/cm <sup>3</sup>	0.00001 g/cm <sup>3</sup> (0-1 g/cm <sup>3</sup> , 15-20 °C)	0.000007 g/cm <sup>3</sup>		
Temperature	0.03 °C (0.05 °F)	0.02 °C/0.04 °F (full range) 0.01 °C/0.02 °F (15-20 °C)	0.01 °C (0.02 °F)		
Dynamic Viscosity**	10 %	10 %	5 %		
Repeatability*** s. d.					
Density	0.00001 g/cm <sup>3</sup>	0.000005 g/cm <sup>3</sup>	0.000001 g/cm <sup>3</sup>		
Temperature	0.02 °C/0.04 °F	0.01 °C/0.02 °F	0.001 °C (0.002 °F)		
Reproducibility*** s. d.					
Density	0.00005 g/cm <sup>3</sup>	0.00002 g/cm <sup>3</sup>	0.000005 g/cm <sup>3</sup>		
Resolution					
Density	0.0001 g/cm <sup>3</sup>	0.00001 g/cm <sup>3</sup>	0.000001 g/cm <sup>3</sup>		
Viscosity	0.000 F g/ 0111	0.1 %	0.000001 g/0.11		
Temperature	0.01 °C		0.001 °C		
Patents					
granted	AT 516420 (B1)   AT 517082 (B1)				
pending	AT 517486 (A1)				
Features					
USP's	U-View™, FillingCheck™, ThermoBalance™, Full range viscosity correction				
Special functions	QM compliance, temperature scan, built-in pressure sensor, condition monitoring Adjustment at high viscosity (only DMA 5000 M)				
Automation	Automatic sample changers				
Modularity****	Measurement of viscosity, pH, diet concentration, refractive index, alcohol, CO <sub>2</sub> , O <sub>2</sub> , color, turbidity, optical rotation				
Optional accessories					
Technical data					
Typical measuring time/sample*****	30 s	30 s	40 s		
Minimal sample volume		Approx. 1 mL			
Dynamic viscosity**	10 to 3000 mPa.s				
Wetted materials	PTFE, borosilicate glass				
Dimensions (L x W x H)	495 mm x 330 mm x 230 mm (19.5 x 13 x 9.1 inches)				
Weight	22.5 kg (49.6 lbs)				
Power supply	AC 100 to 240 V; 50 to 60 Hz; 190 VA				
Display Controls	10.4 inches, TFT PCAP touchscreen 640 x 480 Px  Touchscreen, optional keyboard, mouse, bar code reader and gesture control				
Communication interfaces	4 x USB, Ethernet, VGA, CAN, RS-232				
Internal storage	1000 measuring results (ring buffer option)				
torriar otorago	100		7		

<sup>\*</sup> under ideal conditions and for low densities/viscosities | \*\* for newtonian fluids only | \*\*\* according to ISO 5725 | \*\*\*\* except DMA 4500 M Chemicals | \*\*\*\*\* After temperature equilibration



