Nanoindentation tester



Hit 300



Hit 300: Simple. Powerful.

Inspired by decades of experience, drawing from a high-class portfolio of instrumented indentation testers, Anton Paar brings you Hit 300: a premium yet highly affordable nanoindentation instrument. The simplified interface is self-explanatory. Automation lets you run 600 measurements per hour, while you're away. Active anti-vibration damping and a unique 2-laser targeting system make it accurate to <1 mm in all environments. Starting it up for first use takes 15 minutes, and you go from training to results in an hour. Hit 300 - a delightful fusion of simplicity and power.

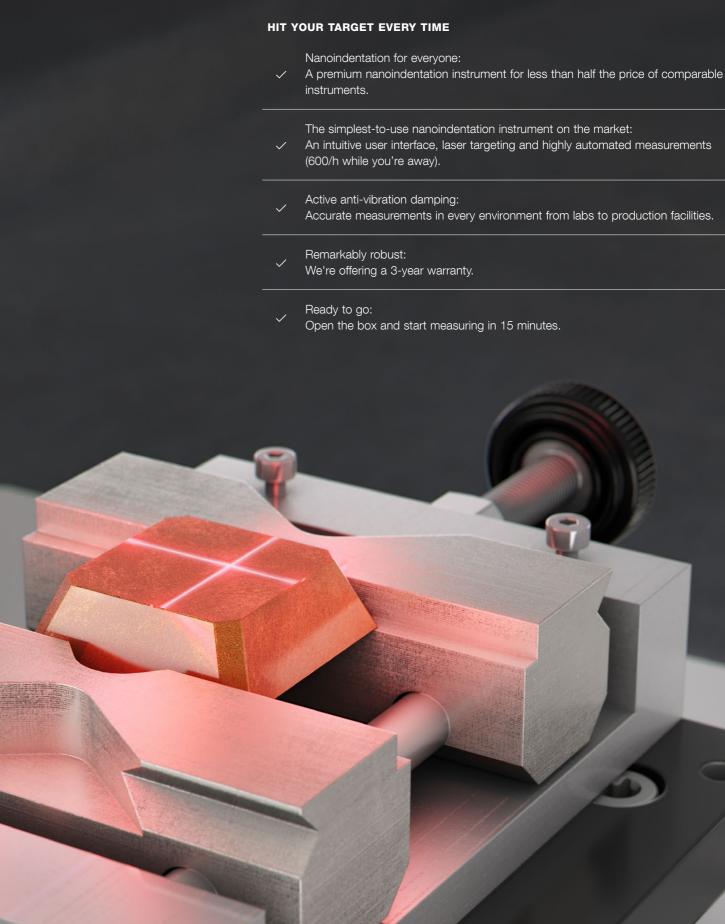
INDENTATION TESTING FOR EVERYONE

Easily determine:

- hardness
- elastic modulus
- viscoelastic properties
- depth profiling of thin films, coatings, or bulk materials

THE APPROVED METHOD IS STRAIGHTFORWARD:

- An indenter tip is driven into a specific area of a material via application of an increasing normal load.
- The indentation depth is monitored with a displacement sensor.
- The resulting load vs. indentation depth curves provide data specific to the mechanical nature of the material under examination.
- The results are 100 % compliant with industry standards (e.g. ISO 14577, ASTM-E2546)



✓ An intuitive user interface, laser targeting and highly automated measurements

The simplestto-use,

most robust nanoindentation instrument on the market



NOT AN EXPERT, NOT A PROBLEM


Indentation testing is incredibly convenient with Hit 300 - no expertise is necessary. The indenter is already mounted. Exchange and calibration take less than 15 min. The top surface reference ring makes any subsequent measurement correction due to thermal influences negligible and protects the measuring part from collision. The only input the step-by-step software needs is the type of sample and the measuring mode and then you're good to go.





HIT YOUR TARGET EVERY TIME

Achieve <1 mm accuracy. How? A unique 2-laser targeting system directly marks where the sample is going to be measured.





600 MEASUREMENTS/HOUR WHILE YOU'RE AWAY.

Define arrays of indentation measurements, with spacing from a few micrometers to several millimeters, with the accurate X motorized table. Run up to 600 measurements per hour while you're away doing something else.

MEASURE WHEREVER, FROM LABS TO PRODUCTION FACILITIES

Install your instrument wherever you want. It's compact and the integrated active anti-vibration table is the fastest, most efficient vibration damping solution on the market.





CLEAR VIEW OF THE SAMPLE

Optionally equip Hit 300 with an optical video camera to further visualize the measured sample area. The high resolution camera provides a >6.5 cm x >6.5 cm view of your sample, while a digital zoom, controlled by the software, allows observing the tiniest details of its surface.


Open the box and start measuring in 15 minutes

From instrument installation to first measurement in 15 minutes, from training to results in an hour. The software interface has everything you need in a single view. The interface leads you through the whole measurement procedure so the only thing you need to think about is which sample you want to measure next.





Start with the fused silica reference sample in the accessory kit with each instrument. Then mount your own sample.



Create a new measurement group by identifying your sample and its material properties. Don't know what they are? Simply select the material from the pre-configured list and proceed to the measurement window without manually entering the material properties.



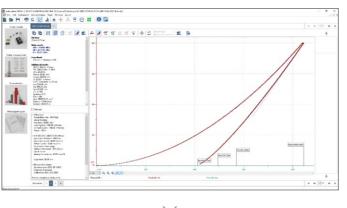
Choose between the 3 quasi static modes: linear, guadratic and constant strain-rate or the dynamic sinus mode. After choosing the mode, see the corresponding illustration of the indentation curve in the same window.

(5) HIT THE SAMPLE WITH THE LASER



Now target the area to be measured with the laser. The indent is set at the intercept of the two laser lines. Add a camera, to more closely observe the area below.

(6) PERFORM THE MEASUREMENTS



Perform the measurement automatically. Monitor the indentation curve live on-screen.



With only one click on the "analyze statistics" icon, your measurement results are ready to be displayed and analyzed. Multiple additional analyses can be added.

To make the measurement definition easier, the different parameters are illustrated with pictures. The meaning of each parameter is additionally described in the "hint" boxes which appear when the cursor is on the name of a parameter.

Click and export your measurement results as a PDF report. Additionally, export your data as txt file, choose the number of data points, plot them in different forms and much more.

No matter the material, Hit 300 delivers high-quality results

Hit 300 offers by default the two most popular indentation modes: quasi static mode with different types of loading segments (linear, constant strain rate and quadratic), and a dynamic mode (Sinus mode) also known as "Continuous Stiffness Measurement."

Quasi static mode is most commonly used to perform standard instrumented hardness and instrumented elastic modulus measurements on many different types of coatings and bulk materials (e.g metals, ceramics, polymers). Dynamic mode is used to obtain depth-related properties of coatings and specially treated surfaces and to acquire information on the viscoelastic properties of polymers.



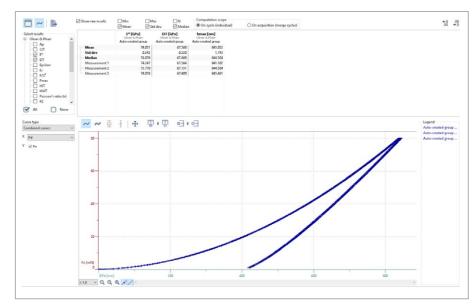


Figure 1: Typical force vs. displacement curve

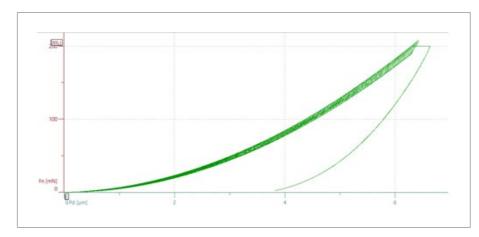


Figure 2: Typical indentation curve

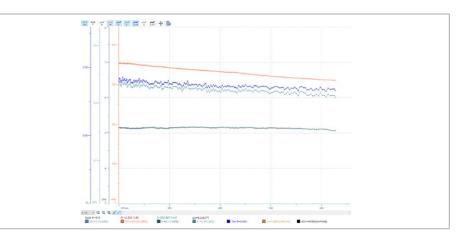


Figure 3: Result E'/E" curve, tan Delta

COATINGS

To measure the instrumented hardness and elastic modulus of thin coatings, quasi static mode is used with a penetration depth that should not exceed 10 % of the coating thickness. To evaluate the depth-related properties of a sample, i.e. the evolution of mechanical properties over depth, sinus mode is the perfect choice. Hit 300 is specially designed to measure hard coatings like PVD/CVD in the tooling industry, and DLC coatings for piston rings or nozzles in the automotive industry.

Measurements of \mathbf{H}_{IT} and \mathbf{E}_{IT}

Here's an example where five measurements were performed to obtain the instrumented hardness and elastic modulus information on a 3.7 µm-thick DLC BCR coating. Quasi static mode with linear loading and the maximum force of 25mN was used.

BULK POLYMERS

If you need information on the viscoelastic behavior of polymers, sinus mode with constant strain rate loading is the perfect choice. Viscoelastic properties are represented by the storage and loss moduli and the loss factor (tan δ), shown in the statistics window. The higher the loss factor, the more viscous the material.

For example, three sinus measurements on a PMMA sample with the maximum load of 200mN, sinus amplitude maximum 20mN and oscillating frequency 5 Hz.

Get to know the instrument and the field

NEW TO THE FIELD?

Want to learn more about instrumented indentation testing? We've got a textbook, articles and multiple application reports for you. Our educational package has the theoretical basics, along with typical samples (fused silica, copper, DLC, PMMA), and measurement procedures/parameters. It's a great way to get to know the instrument and the field. The package is available on request. When you're ready to measure, "Recommended Parameters and Troubleshooting for Instrumented Indentation Testing" is at hand.

And remember: You'll always have personal support from our expert network. Just contact a member of our global support team and they'll be happy to assist.

MORE ABOUT THE THEORY OF INSTRUMENTED INDENTATION TESTING:

www.anton-paar.com/wiki-iit

APPLICATION REPORTS:

www.anton-paar.com/hit300-documents

Maximum loadLoad noise floor [rms]Load resolutionDepth rangeDepth resolutionDepth noise floor [rms]Frame complianceMotorized X table travel rangeManual Y table travel rangeAnti vibration table includedLaser indicating indentation positionOptional video cameraDimensions (width x depth x height)WeightStandard compliance	
Load resolution Depth range Depth resolution Depth noise floor [rms] Frame compliance Motorized X table travel range Manual Y table travel range Manual Y table travel range Anti vibration table included Laser indicating indentation position Optional video camera Dimensions (width x depth x height) Weight	Maximum load
Depth range Depth resolution Depth noise floor [rms] Frame compliance Motorized X table travel range Manual Y table travel range Anti vibration table included Laser indicating indentation position Optional video camera Dimensions (width x depth x height) Weight	Load noise floor [rms]
Depth resolution Depth noise floor [rms] Frame compliance Motorized X table travel range Manual Y table travel range Anti vibration table included Laser indicating indentation position Optional video camera Dimensions (width x depth x height) Weight	Load resolution
Depth noise floor [rms] Frame compliance Motorized X table travel range Manual Y table travel range Anti vibration table included Laser indicating indentation position Optional video camera Dimensions (width x depth x height) Weight	Depth range
Frame compliance Motorized X table travel range Manual Y table travel range Anti vibration table included Laser indicating indentation position Optional video camera Dimensions (width x depth x height) Weight	Depth resolution
Motorized X table travel range Manual Y table travel range Anti vibration table included Laser indicating indentation position Optional video camera Dimensions (width x depth x height) Weight	Depth noise floor [rms]
Manual Y table travel range Anti vibration table included Laser indicating indentation position Optional video camera Dimensions (width x depth x height) Weight	Frame compliance
Anti vibration table included Laser indicating indentation position Optional video camera Dimensions (width x depth x height) Weight	Motorized X table travel range
Laser indicating indentation position Optional video camera Dimensions (width x depth x height) Weight	Manual Y table travel range
Optional video camera Dimensions (width x depth x height) Weight	Anti vibration table included
Dimensions (width x depth x height) Weight	Laser indicating indentation position
Weight	Optional video camera
• •	Dimensions (width x depth x height)
Standard compliance	Weight
	Standard compliance

FIND OUT MORE



www.anton-paar.com/hit300





All new instruments* include repair for 3 years. You avoid unforeseen costs and can always rely on your instrument. Alongside the warranty we offer a wide range of additional services and maintenance options.

*Due to the technology they use, some instruments require maintenance according to a maintenance schedule. Complying with the maintenance schedule is a prerequisite for the 3-year warranty.

HIT	300
\sim	

500 mN ≤ 1 µN 0.02 µN 200 µm 0.01 nm ≤0.3 nm ≤0.3 µm/N 40 mm 40 mm Yes, active electronic system Crosshair ≥3x magnification, resolution 5,04 megapixel 269 mm x 259 mm x 420 mm 13,5 kg ISO 14577, ISO 6507, ISO 19278, ISO 4516, ASTM E2546, ASTM E384, ASTM B578

We are confident in the high quality of our instruments. That's why we provide **full warranty for three years.**

"

© 2021 Anton Paar GmbH | All rights reserved. Specifications subject to change without notice. 146IP001EN-A

www.anton-paar.com